



PHYSICA ()

Physica C 408-410 (2004) 727-728

www.elsevier.com/locate/physc

Multi-band superconductivity in NbSe₂ from heat transport

E. Boaknin ^a, M.A. Tanatar ^{a,*,1}, J. Paglione ^a, D.G. Hawthorn ^a, R.W. Hill ^a, F. Ronning ^a, M. Sutherland ^a, L. Taillefer ^{a,*,2}, J. Sonier ^b, S.M. Hayden ^c, J.W. Brill ^d

a Department of Physics, University of Toronto, Toronto, Canada M5S 1A7
b Department of Physics, Simon Fraser University, Burnaby, Canada V5A 1S6
c H.H. Wills Physics Laboratory, University of Bristol, UK
d Department of Physics and Astronomy, University of Kentucky, Lexington, KY 40506-0055, USA

Abstract

The thermal conductivity of the layered s-wave superconductor NbSe₂ was measured down to $T_c/100$ throughout the vortex state. With increasing field, we identify two regimes: one with localized states at fields very near H_{c1} and one with highly delocalized quasiparticle excitations at higher fields. The two associated length scales are most naturally explained as multi-band superconductivity, with distinct small and large superconducting gaps on different sheets of the Fermi surface.

© 2004 Elsevier B.V. All rights reserved.

Keywords: Multi-band superconductivity; NbSe2; Thermal conductivity

In the classical theory of superconductivity all electrons on the Fermi surface contribute equally to the superconducting pairing, giving a constant superconducting gap Δ . The difference of Δ on different sheets of the Fermi surface, or multi-band superconductivity (MBSC), considered theoretically back in the 50s [1], has emerged recently as a possible explanation for the unusual properties of MgB₂ [2].

Based on the observation of a sizable difference of Δ on two Fermi surface sheets by angle resolved photoemission spectroscopy, it has been suggested that the layered superconductor NbSe₂ is also host to MBSC [3]. However, these surface-sensitive measurements were performed only down to 5.3 K, close to $T_c = 7.0$ K. We

present evidence of bulk MBSC at low temperatures in this compound.

The thermal conductivity κ of pure samples of NbSe₂ (residual resistivity $\rho_0 = 3 \mu\Omega$ cm) was measured upon warming in a magnetic field (H||c axis) [4]. In Fig. 1, κ is presented as κ/T vs T^2 , enabling a separation of the electronic contribution, $\kappa_0 \sim T$, and the phononic contribution, $\kappa^{\rm g} \sim T^3$. In zero field, κ_0/T goes to zero in the T=0 limit as expected for s-wave superconductors, thus ruling out the possibility of nodes in the gap at any point on the Fermi surface. With the application of a magnetic field, κ_0/T rapidly increases (Fig. 2, main panel) up to H_{c2} , following closely the increase of the electronic specific heat γ [5]. This behavior is very different from that expected for conventional superconductors. There, electronic quasiparticles remain localized inside the vortex cores, such that the increase in quasiparticle density (seen as an increase of γ with H) is not followed by an increase of κ_0 . This is shown for V₃Si in the upper panel of Fig. 2 [6,7].

A closer examination of the field dependence of κ_0 and of γ at fields close to $H_{\rm cl}$ is consistent with the presence of localized states, another indication of a gap

^{*}Corresponding authors.

E-mail addresses: tanatar@physics.utoronto.ca (M.A. Tanatar), louis.taillefer@physique.usherb.ca (L. Taillefer).

¹ Permanent address: Institute of Surface Chemistry, National Academy of Science, 17 General Naumov Str., 03680 Kyiv-164, Ukraine.

² Present address: Department of Physics, University of Sherbrooke, Sherbrooke, Canada J1K 2R1.

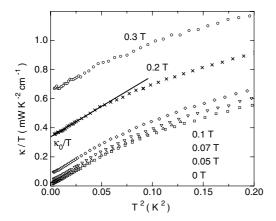


Fig. 1. κ/T vs T^2 for NbSe₂. The line shows the $T \to 0$ extrapolation which yields the electronic contribution κ_0/T . In zero field, $\kappa_0/T = 0$, as expected for a superconductor without nodes in the gap anywhere on the Fermi surface.

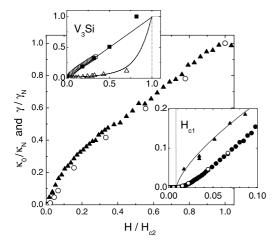


Fig. 2. Field dependence of thermal conductivity (circles for NbSe₂ and empty triangles for V_3Si) and specific heat (filled triangles for NbSe₂ and squares for V_3Si) in NbSe₂ (main panel and lower inset) and V_3Si (upper inset). The filled circles come from a field sweep at 100 mK. Both quantities are normalized to the values in the normal state.

without nodes. Indeed, in a limited field range, κ_0 shows an activated increase in field whereas the specific heat increases rapidly above H_{c1} (lower inset in Fig. 2).

In Fig. 3, we show a more detailed comparison of κ and γ by plotting the ratio κ_0/γ . In a rough sense, it represents the "mobility" of quasiparticle excitations in the vortex state. It is clear that the field dependence of κ_0/γ shows a strong change of slope at $H^* \sim H_{\rm c2}/9$, supporting the existence of a field scale which plays the same role for quasiparticle localization as $H_{\rm c2}$ does in standard s-wave superconductors. In the inset of Fig. 3, we show that the low field behavior of NbSe₂ can be matched to that of V₃Si by using $H^* \sim H_{\rm c2}/9$.

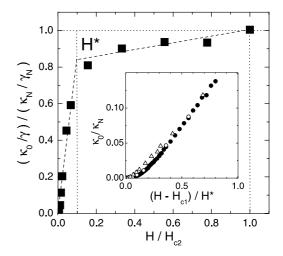


Fig. 3. Field dependence of κ_0/γ (main panel). The inset shows the field dependence of thermal conductivity for NbSe₂ (circles) and V₃Si (triangles), plotted as a function of $(H - H_{c1})/H^*$ where $H^* = H_{c2}/9$ for NbSe₂ and $H^* = H_{c2}$ for V₃Si.

While ξ is associated with the upper critical field ($\xi^2 = \Phi_0/2\pi H_{c2}$), a second length scale ξ^* must be associated with H^* . The crossover between ξ and ξ^* with H can naturally explain the shrinking of the vortex cores observed by muon spin relaxation in NbSe₂ [8]. Moreover, the superconducting coherence length is related to Δ via $\xi \sim v_F/\Delta$, where v_F is the Fermi velocity. In NbSe₂, v_F is approximately the same for different sheets of the Fermi surface, such that the ratio $\xi^*/\xi \sim 3$ gives a ratio of associated superconducting gaps $\Delta/\Delta^* \sim 3$. This value is consistent with previous heat capacity and tunneling results [5,9,10].

In conclusion, we have identified the anomalous evolution of thermal conductivity in NbSe₂ versus magnetic field with the existence of two length scales in the superconducting state. This finds a natural explanation in a model of multi-band superconductivity, assuming a ratio of larger gap to smaller gap of about 3.

This work was supported by the Canadian Institute for Advanced Research and funded by NSERC.

References

- [1] H. Suhl et al., Phys. Rev. Lett. 3 (1959) 552.
- [2] P.C. Canfield, G.W. Crabtree, Phys. Today (March) (2003) 34.
- [3] T. Yokoya et al., Science 294 (2001) 2518.
- [4] E. Boaknin et al., Phys. Rev. Lett. 90 (2003) 117003.
- [5] J. Sonier et al., Phys. Rev. Lett. 82 (1999) 4914.
- [6] G.R. Stewart, B.L. Brandt, Phys. Rev. B 29 (1984) 3908.
- [7] A.P. Ramirez, Phys. Lett. A 211 (1996) 59.
- [8] J. Sonier et al., Phys. Rev. Lett. 79 (1997) 1742.
- [9] D. Sanchez et al., Physica B 204 (1995) 167.
- [10] H.F. Hess et al., Physica B 169 (1991) 422.